

FLOW COLLECTION Triple pendant







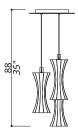
1150-GW

3 LIGHTS TYPE GU10 LED *included* MAX 10W

Composition of 3 fixtures. Ebony wood sticks central design. 50 centimetres of steel wire included.

FINISH

Structure and connection box in F_15 (satin gold finish); central structure in ebony wood in satin finish.





NOTES



FLOW COLLECTION Triple pendant







1150-NW

3 LIGHTS TYPE GU10 LED *included* MAX 10W

Composition of 3 fixtures. Ebony wood sticks central design. 50 centimetres of steel wire included.

FINISH

Structure and connection box in F_33 (satin nickel finish); central structure in ebony wood in satin finish.





NOTES









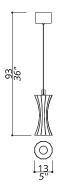
1151-GW

1 LIGHT TYPE GU10 LED *included* MAX 10W

Single fixture. Ebony wood sticks central design. 50 centimetres of steel wire included.

FINISH

Structure and connection box in F_15 (satin gold finish); central structure in ebony wood in satin finish.



NOTES









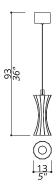
1151-NW

1 LIGHT TYPE GU10 LED *included* MAX 10W

Single fixture. Ebony wood sticks central design. 50 centimetres of steel wire included.

FINISH

Structure and connection box in F_33 (satin nikel finish); central structure in ebony wood in satin finish.



NOTES



FLOW COLLECTION Triole pendant







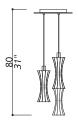
1152-GW

3 LIGHTS TYPE GU10 LED *included* MAX 10W

Composition of 3 fixtures. Ebony wood sticks central design. 50 centimetres of steel wire included.

FINISH

Structure and connection box in F_15 (satin gold finish); central structure in ebony wood in satin finish.





NOTES



FLOW COLLECTION Triole pendant







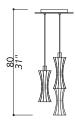
1152-NW

3 LIGHTS TYPE GU10 LED *included* MAX 10W

Composition of 3 fixtures. Ebony wood sticks central design. 50 centimetres of steel wire included.

FINISH

Structure and connection box in F_33 (satin nikel finish); central structure in ebony wood in satin finish.





NOTES









1153-GW

1 LIGHT TYPE GU10 LED *included* MAX 10W

Single fixture. Ebony wood sticks central design. 50 centimetres of steel wire included.

FINISH

Structure and connection box in F_15 (satin gold finish); central structure in ebony wood in satin finish.



NOTES









1153-NW

1 LIGHT TYPE GU10 LED *included* MAX 10W

Single fixture. Ebony wood sticks central design. 50 centimetres of steel wire included.

FINISH

Structure and connection box in F_33 (satin nikel finish); central structure in ebony wood in satin finish.



NOTES